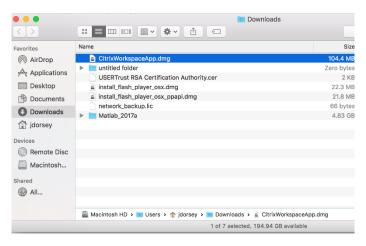
Browse to https://www.citrix.com/downloads/workspace-app/mac/workspace-app-for-mac-latest.html and click "Download Citrix Workspace app for Mac"

Double click the downloaded .dmg file



Double Click "Install Workspace"

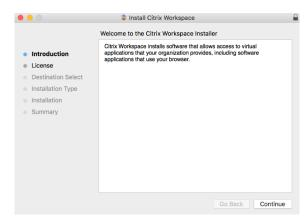




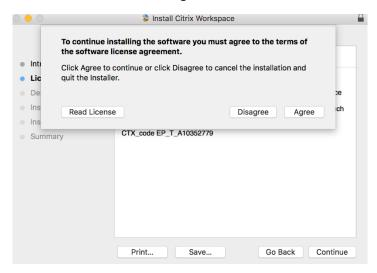


Uninstall Citrix Workspace.app

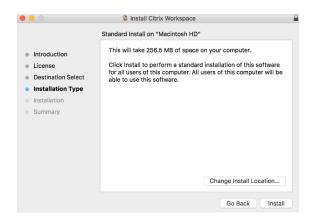
Continue



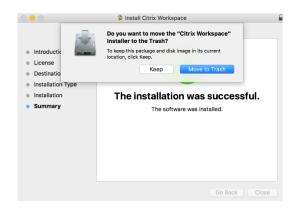
Agree



Install



Move to Trash



Launch Citrix Workspace



Got it

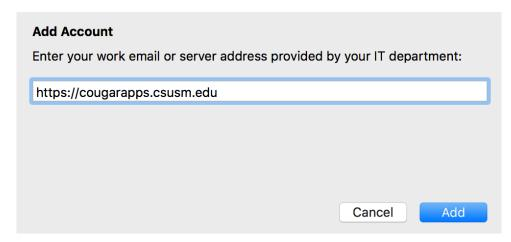


Set up account





Enter https://cougarapps.csusm.edu and click Add



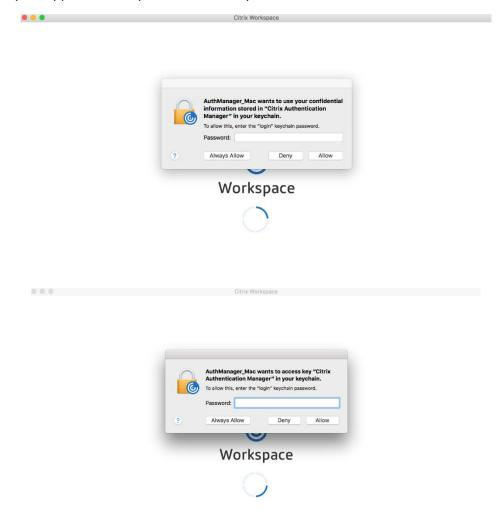
Enter in your CSUSM username and password **Do not use @csusm.edu in your username **







Enter your Apple Mac OSX password to save your CSUSM credentials in the Citrix Workspace



Select **No** so that your computer gets automatically updated

